TCP congestion control

TLC Networks Group

firstname.lastname@polito.it http://www.tlc-networks.polito.it/

TNG group - Politecnico di Torino

Computer Networks Design and Management - 1

TCP protocol

- TCP (Transmission Control Protocol)
- · Already reviewed
 - Fundamentals
 - Port mechanism
 - Socket
 - Header format

NG group - Politecnico di Torino

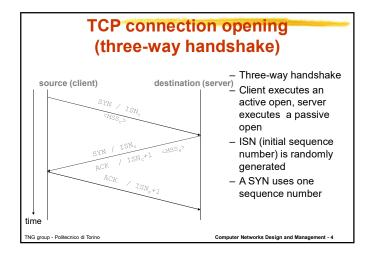
Computer Networks Design and Management -

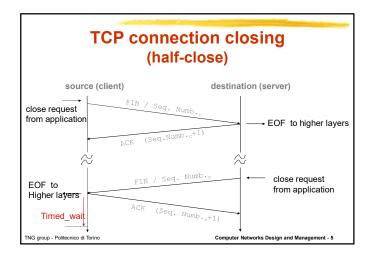
References

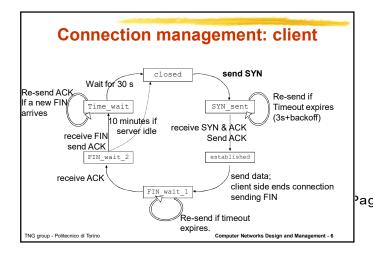
- · Richard Stevens: TCP Illustrated
- RFC 793 (1981)
 - Transmission Control Protocol
- Updated by RFC 3168 (ECN) RFC 6093, RFC 6528
- RFC 7323 (updates RFC 1323 in1992)
- TCP Extensions for High Performance
- RFC 5681 (obsoletes RFC 2581):
 - TCP Congestion Control
- RFC 6582 (obsoletes RFC 3782 and RFC 2582):
 - The NewReno Modification to TCP's Fast Recovery Algorithm
- RFC 2883 (obsoletes RFC 2018 defined in 1996):
 - $-\,$ An Extension to the Selective ACKnowledgement (SACK) Option for TCP
- RFC 6298 (obsoletes RFC 2988):
- Computing TCP's Retransmission Timer

TNG group - Politecnico di Torino

ag.	1	







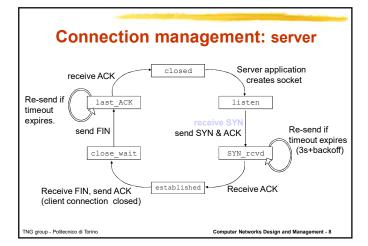
•				
•				
g. 2	2			

Notes

- The Timed_wait state avoids that old segments belonging to closed connections may interfere with new connections
- Timed_wait should be "aligned" to TTL, today a timer set to 30s is used
- During the Timed_wait state, socket (ports) cannot be used
- BSD implementation passes from FIN_wait_2 to closed in 10 minutes, of the server does not send any data in the meantime

TNC eroup Belitoopies di Torin

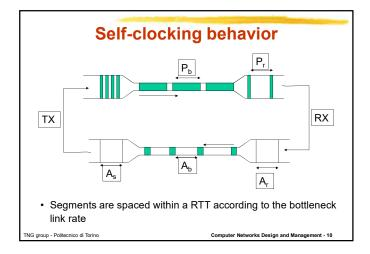
Computer Networks Design and Management -



TCP State Transition Diagram Close Passive Open Close		
PassiveOpen Closer SYNJSYN-ACK Send/JSYN Send	TCP State Transiti	on Diagram
TWG group - Politectino di Totino Computer Networks Design and Management - 9	PassiveOpen Close/ Synsyn+ACK Sendisyn Synsyn+ACK CloseFin CloseFin CloseFin CloseFin CLOSING FINACK CloseFin CLOSING FINACK CloseFin CLOSING FINACK CloseFin CloseFi	connections opened by the client and closed by the server
	TNG group - Politecnico di Torino	Computer Networks Design and Management - 9

₽ag.

3			



TCP transmitter

- · Fragments data application in segments
- Computes and transmits checksum over header and data
- Window with Go BACK N retransmission (but!)
- · Activates timer when sending segments:
 - Unacknowledged segments induce retransmissions after a timeout expiration
- Like any window protocol, transmission speed ruled by window size
 - Flow and congestion control

TNG group - Politecnico di Torino

Computer Networks Design and Management - 1

TCP receiver

- · Discards segments with CRC errors
- Stores out of sequence segments
 - Selective repeat like behaviour
- · Re-orders out of sequence segments
 - Delivers an ordered and correct data stream to application process
- Cumulative ACKs
- Declares in the window field of the TCP header the amount of available buffer space to control transmitter sending rate (flow control)

TNG	group -	-	Politecnico	di	Torin

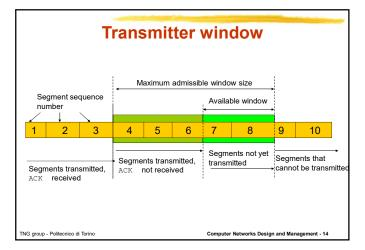
4			

TCP receiver

- · In sequence and correct segment
 - Store the segment (eventually passing it to higher layer protocols) and send a cumulative ACK
- · Duplicate segment
 - Discard the segment and send a cumulative ACK with the number of the last segment received in sequence
- · Segment with checksum error
 - Discard the segment; no ACK sent
- · Out of sequence segment
 - Store the segment (non mandatory, but de facto standard) and send a cumulative ACK with the number of the last segment received in sequence (duplicate ACK)

ING group Politecnico di Torino

Computer Networks Design and Management - 1



Transmitter window dynamics

- When an ACK referring to a new segment is received, the transmitter window:
 - Move to the right by the segment size
 - It is possible to transmit a new segment
- When a new segment is transmitted, the available window is reduced by a segment
- If the available window goes to zero, segment transmission is stopped

ag.	5				

TNG group - Politecnico di Torir

Flow and congestion control

• For any window protocol, the transmission bit rate in absence of errors is:

Transmission window

Round trip time

- "Short" connections (small RTT) obtain higher bit rate
- To regulate transmission bit rate (objective of both flow and congestion control), control
 - Round trip time (delay ACK transmission)
 - But generates retransmissions due to timer at the sender
 - Transmission window size

TNG group - Politecnico di Torine

Computer Networks Design and Management - 1

Flow and congestion control

- · TCP: transmitter bit rate regulated by both:
 - Flow control
 - Congestion control
- · Flow control: avoid to saturate a slow receiver
 - The receiver controls the speed of the sender
- Congestion control: avoid to saturate the network (more precisely, the link which becomes the bottleneck link)
 - The network controls the speed of the sender
 - Data are stored in node buffer
 - Under congestion
 - Buffer occupancy increases
 - Round trip increases, and bit rate decreases
 - This is not enough to control congestion: packet get dropped because of finite queue size

NG group - Politecnico di Torino

Computer Networks Design and Management -

Flow and congestion control

Transmission window

Round trip time

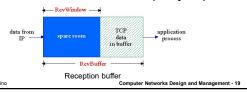
- TCP transmitter window size is regulated:
 - Flow control: receiver declares the available window size (rwnd) (available receiver buffer)
 - Congestion control: the transmitter computes a congestion window (cwnd) value as a function of segment losses detected by missing ACKs
 - Timeout expiration
 - Duplicate ACKs
- The actual transmitter window size is the minimum between the two above values

transmission window= min(cwnd, rwnd)

'NG group - Politecnico di Torino

TCP flow control

- TCP receiver explicitly declares the available buffer space (which varies over time)
 - RcvWindow or rwnd field in the TCP header
- TCP transmitter window (amount of data sent without receiving ACKs) never exceeds the declared receiver window size (in bytes)

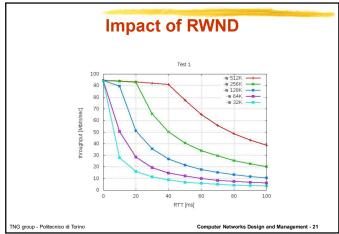


Impact of flow control

- One TCP sender
- · Limited RWND at the receiver
- Line speed C=100Mb/s
- Increasing RTT
- What is the maximum throughput that can be obtained?

TNG group - Politecnico di Torin

Computer Networks Design and Management - 2



²ag. 7

TCP window scaling option

- The RWND field is 16 bit => MaxRWND = 216=64kB
- · This limits the throughput to

Throughput <= 64kB/RTT

- To allow faster throughput on high speed/large RTT paths, scale the window (RFC 1323)
 - During the three way handshake, the client and server agree on a scaling factor
 - Uses option field in TCP header
- · Default for modern OSes
 - Only Windows XP did not enable this by default
 - Can limit the download speed even on a 20Mb/s ADSL line

NC group Bolitoonico di Torina

Computer Networks Design and Management - 2

TCP congestion control

- Originally (<1988) TCP was relying only on the window control operated by the receiver to enforce flow control
 - Relatively lightly loaded networks
 - TCP connection limited by the receiver speed
- Congestion effect is segment drops, which implies throughput reduction due to frequent retransmissions
- · Goals of congestion control
 - Adjusting to the bottleneck bandwidth
 - Adjusting to bandwidth variations
 - Fairly sharing bandwidth between flows
 - Maximizing throughput

TNG group - Politecnico di Torino

Computer Networks Design and Management - 2

٩ag.

TCP congestion control

- Besides the limitation imposed by the receiver through the receiver window (rwnd), the TCP transmitter controls the network congestion through the congestion window (cwnd)
- TCP transmitter can send up to B bytes without receiving an ACK, where

B = min (rwnd, cwnd)

- Several versions of TCP congestion control defined to compute cwnd
 - Reno (NewReno)
 - SACK
 - BIC and CUBIC
 - Many others (Tahoe, Vegas, Westwood, fastTCP, highspeedTCP,...)

oup - Politecnico di Torino	Computer Networks Design and Managem

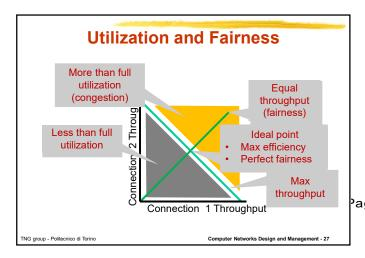
8	

Congestion Window (cwnd) • Limits amount of in transit data • Measured in bytes wnd = min(cwnd, rwnd) effective_wnd = wnd (last_byte_sent - last_byte_acked); last_byte_acked last_byte_sent effective_wnd

TCP congestion control

- · Obvious idea
 - Try to adapt rate to available resources
 - Increase rate (cwnd) when not congested
 - Decrease rate (cwnd) when congestion detected
- Issues
 - How much to decrease/increase?
 - How to detect congestion?
 - Packet loss => congestion
 - Timeout expiration
 Duplicate ACKs
 - Need to probe for available bandwidth
 - How to start?
 - · How to proceed when congestion is detected?
 - Must work for greedy source but also for (e.g. telnet)

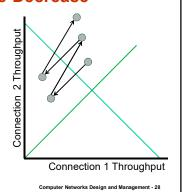
TNG group - Politecnico di Torino



_				
-				
-				
- g. 9				

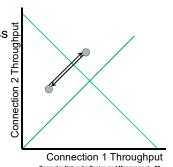
Multiplicative Increase Additive Decrease

- Not stable!
- · Moves away from fairness



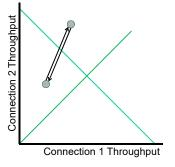
Additive Increase Additive Decrease

- Stable
- · But does not Converge to fairness of 2 Throughput



Multiplicative Increase Multiplicative Decrease

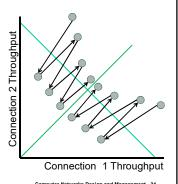
- Stable
- Does not converge to fairness



ag. 10

Additive Increase Multiplicative Decrease

- Stable
- Converges to ideal working point
- AIMD algorithm



TNG group - Politecnico di Torina

TCP congestion control algorithm

- Tahoe version (1988)
- Maintains an additional variable (besides cwnd and rwnd)
 - ssthresh: threshold
 - Heuristically set to represent an "optimal" window value
- · Two phases of congestion control
 - Slow start (cwnd < ssthresh)
 - Probe for bottleneck bandwidth
 - Congestion avoidance (cwnd >= ssthresh)
 - Probe for bottleneck bandwidth
 - AIME
- Note: algorithm description assumes for simplicity that each TCP segment has a size equal to 1 MSS

TNG group - Politecnico di Torino

Computer Networks Design and Management - 3

Slow Start agorithm

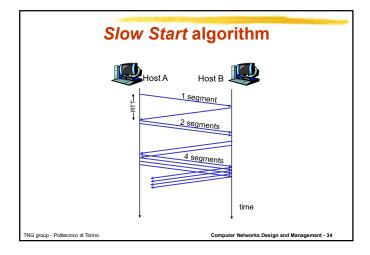
- · Main ideas
 - Run when cwnd<ssthresh
 - Starts at slow pace but increase fast
- At connection startup
 - cwnd = 1 segment (more precisely, cwnd=1MSS)
 - sstresh = rwnd
- For each in sequence ACK received, cwnd = cwnd + 1MSS
- Exponential window growth
 - For each RTT, cwnd size doubles
 - Not slow!
- · Continues until
 - ssthresh is reached
 - A segment is lost

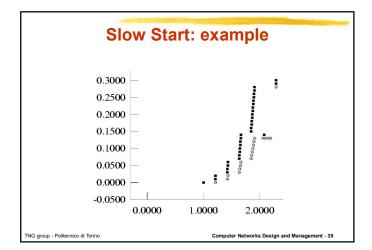
NG group - Politecnico di Torino

Computer Networks Design and Management - 3

lag.

11		
11		





Congestion Avoidance algorithm

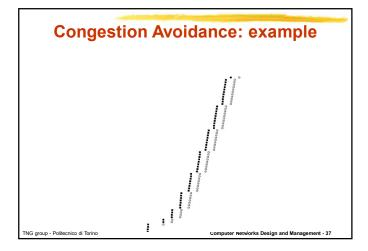
- Main ideas
 - Run when cwnd>=ssthresh
 - Slow down window growth but keep increasing to probe for additional available bandwidth
- · For each in sequence ACK received
 - cwnd = cwnd + 1/ cwnd
 - cwnd = cwnd + MSS/ cwnd (in byte)
- · Linear window growth
 - Every RTT, the window increases by 1 MSS in absence of losses

lag.

- ADDITIVE increase
- · Continues until a segment is lost

G group - Politecnico di Torino Computer Networks Design and Management

_				
 12				
=				



If one segment is lost...

- · ...congestion indication
 - Transmitter bit rate overcame available bit rate
- · Main ideas:
 - TCP transmitter re-send the missing segment if the proper ACK is not received within the timeout expiration ("all segments lost" is a severe congestion scenario)
 - Reset the window value (cwnd=1)
 - Set the threshold to half the current window to ensure a fast cwnd increase
 - ssthresh = max(min(cwdn,rwnd)/2,2),

TNG group - Politecnico di Torino

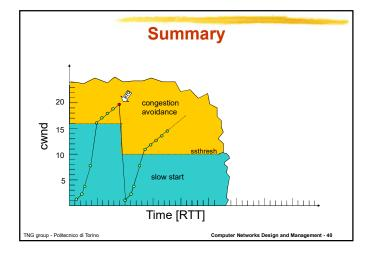
Computer Networks Design and Management -

Summary

```
1) cwnd = 1 MSS
ssthresh = rwnd
2) cwnd = cwnd + 1 for each ACK until
cwnd > ssthresh (goto 3)
if timeout expires:
ssthresh = min(cwnd, rwnd)/2
cwnd = 1
goto 2)
3) cwnd = cwnd + 1/cwnd for each ACK
if timeout expires:
ssthresh = min(cwnd, rwnd)/2
cwnd = 1
goto 2)

CONGESTION
AVOIDANCE

1 goto 2)
```



Fast Retransmit and Fast Recovery

- Further modification to the congestion control algorithm proposed in 1990 (RFC 2001, Stevens)
- It allows the "immediate" retransmission of a single segment lost (Fast Retransmit)
 - Single segment loss is an indication of mild congestion
- ...and avoids to re-start the algorithm in the Slow Start phase when a single segment was lost (Fast Recovery)

TNG group - Politecnico di Torino

Computer Networks Design and Management - 4

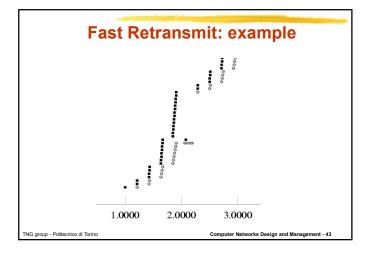
Fast Retransmit

- · Observe duplicate ACKs
 - If few duplicate ACKs, it may be an out of order segments delivery
 - If more duplicate ACKs are lost, strong indication of segment loss
 - However, since duplicate ACKs are received at the transmitter, other segments were received, which implies mild congestion
- If three duplicate ACKs are received, retransmit the missing segment without waiting for timeout expiration (Fast Retransmit)

TNG group - Politecnico di Torin

Gruppo Reti - Politecnico di Torino Computer Networks Design and Management - 4:

14		

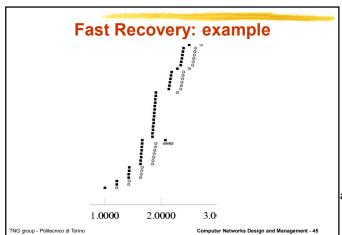


Fast Recovery

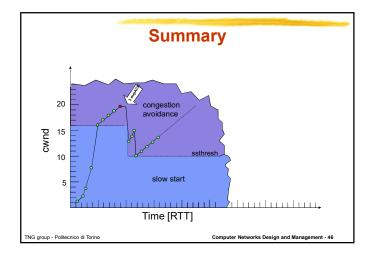
- When congestion detected, go into congestion avoidance phase, and avoids slow start
- · When the 3rd duplicate ACK is received:
 - ssthresh = min(cwnd,rwnd)/2
 - re-transmit the missing segment
 - cwnd=ssthresh+3
 - To keep constant the number of segments in the pipe
- For each successive duplicate ACK
 - cwnd=cwnd+1
 - enable segment transmission also during Fast Recovery
- When an ACK confirms the missing segment:
 - cwnd=ssthresh
 - cwnd=cwnd+1/cwnd for each correct and in sequence ACK

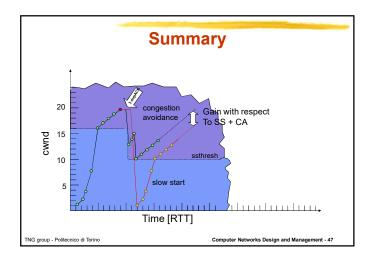
TNG group - Politecnico di Torino

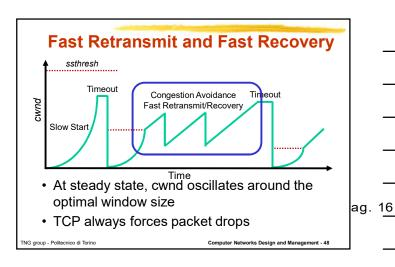
Computer Networks Design and Management -



ag. 1<u>5</u>







TCP versions • TCP Tahoe (Included in 4.3BSD Unix) - Originally proposed by Van Jacobson Slow start · Congestion avoidance Fast retransmit • TCP Reno (Proposed in 1990) - All TCP Tahoe algorithms - Adds • Fast-recovery · Delayed ACKs • Header prediction to improve performance in HW **TCP Reno: Delayed ACK** · Motivations to delay ACK transmission - To reduce the number of ACKs sent (reduce control traffic) - To exploit piggybacking to send ACKs · The application may create data as a response to received segment - To declare a larger rwnd • The receiver may empty the reception buffer, declaring larger available window rwnd Disadvantages - Increases connection RTT (Round Trip Time) - Window growth is slowed down

Delayed ACK: RFC

- The delayed ACK algorithm (RFC 1122, 1989) SHOULD be used by a TCP receiver. When used, a TCP receiver MUST NOT excessively delay acknowledgments. Specifically, an ACK SHOULD be generated for at least every second full-sized segment, and MUST be generated within 500ms of the arrival of the first unacknowledged segment.
- Out-of-order data segments SHOULD be acknowledged immediately, to accelerate loss recovery.

Computer	Networks	Design and	Management	- 51

ag. 1	17			
•				

Delayed ACK: algorithm

- · ACKs are sent
 - either every 2 received-in-sequence segments
 - Window growth halved
 - or 200ms after segment reception
- Immediate ACK transmission only for out-ofsequence segments
 - Send ACK for the last in sequence and correctly received segment
 - · Generates duplicate ACKs

NG group - Politecnico di Torin

Computer Networks Design and Management - 5

Event	TCP Receiver action
in-order segment arrival, no gaps, everything else already acked	delayed ACK . Wait up to 500ms for next segment. If no next segment, send ACK
in-order segment arrival, no gaps, one delayed ACK pending	immediately send single cumulative ACK
out-of-order segment arrival higher-than-expect seq. # gap detected	send duplicate ACK, indicating seq. # of next expected byte
arrival of segment that partially or completely fills gap	immediate ACK if segment starts at lower end of gap

TCP NewReno

- RFC2582, proposed in 1999
- Solves the TCP-Reno problem
 - Multiple segment drops make useless the fast recoveryfast retransmit mechanism
- Considers partial ACKs reception during a Fast Recovery as a signal of loss of another segment
 - Retransmits immediately
- · A new status variable, named recovery, is needed
- · When ACK received
 - The Fast Recovery phase is declared ended

er segment	
y, is needed	
ded	ag. 18
s Design and Management - 54	

TCP NewReno

- When the 3rd consecutive duplicate ACK is received :
 - ssthresh = min(cwnd,rwnd)/2
 - Recovery=highest sequence number transmitted
 - Retransmit the missing segment
 - cwnd=ssthresh+3
- For each successive duplicate ACK
 - cwnd=cwnd+1
 - Send new segments if possible

NG group - Politecnico di Torino

Computer Networks Design and Management - 5

TCP NewReno

- When an ACK which confirms the missing segment is received:
 - If ACK > recovery, then
 - · cwnd=ssthresh
 - Fast Recovery procedure ends
 - Else

[partial ACK]

- Shrink transmission window by an amount equal to the confirmed segment size
- segment sizecwnd=cwnd+1
- · Send new segments if cwnd permits

TNG group - Politecnico di Torino

Computer Networks Design and Management - 5

TCP SACK

- RFC 2018 1996
- Introduces selective acknowledge in ACK
 - It changes the semantic and format of ACKs
- Must be negotiated by TCP transmitter and receiver
 - Must understand the new format
- Exploits Option field in TCP header to transport SACK information
 - The receiver tells the sender what it has and what it is missing
- More than one segment per RTT can be retransmitted
 - The sender can then retransmit the missing segments in a single RTT

g.	19				

'NG group - Politecnico di Torin

•		
•		

TCP SACK

+	-+
Kind=5	Length
+	-++
Left Edge of 1st B	lock
*	
Right Edge of 1st	Block
+	-++
I	1
/	/
I	1
+	-++
Left Edge of nth B	lock

- · A block represents a contiguous sequence of bytes correctly received and buffered at the receiver
- The receiver sends SACK info only if some out of sequence segments were received
- · May be used to indicate duplicated segments

TCP variants today

- The most popular version try to address three key problems
 - TCP poor performance on high bandwidth-delay product network
 - How much time is needed to increase cwnd on a 1Gbps link from half utilization to full utilization?
 - Using 1500-byte PDU and 100 ms RTT
 - Full utilization cwnd = 1Gbps/1500byte ~= 8333 segments
 - Half utilization cwnd = 8333/2 = 4166 segments
 - cwnd is increased by 1 for each RTT » 4167 RTTs are needed to fully utilized the link

 - » 4167 RTT * 100ms(RTT time) = 6.95minutes
 - TCP throughput depends on RTT
 - · Keep a separate delay based window (Microsoft Windows solution)
 - Vast majority of Internet traffic is made by short flows (e.g., HTTP)
 - · Most TCP flows never leave slow start!
 - Increase initial cwnd to 10 (Google, RFC 6928 2013)

TCP today

- Compound TCP (Windows)
 - Based on Reno
 - Uses two congestion windows: delay based and loss based
 - Thus, it uses a compound congestion controller
- TCP CUBIC (Linux)
 - Enhancement of BIC (Binary Increase Congestion Control)
 - Window size controlled by cubic function
 - Parameterized by the time T since the last dropped packet

Computer	Networks	Design	and	Management	- 6

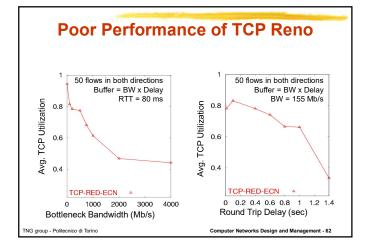
20			
		 	_

High Bandwidth-Delay Product

- · Key Problem: TCP performs poorly when
 - The capacity of the network (bandwidth) is large
 - The delay (RTT) of the network is large
 - Or, when bandwidth * delay is large
 - b * d = maximum amount of in-flight data in the network
 - · a.k.a. the bandwidth-delay product
- · Why does TCP perform poorly?
 - Slow start and additive increase are slow to converge
 - TCP is ACK clocked
 - i.e. TCP can only react as quickly as ACKs are received
 - Large RTT → ACKs are delayed → TCP is slow to react

ING group Politecnico di Torina

Computer Networks Design and Management - 61



Goals

- · Speed up cwnd growth
 - Slow start and additive increase are too slow when bandwidth-delay is large
 - Want to converge more quickly
- · Maintain fairness with other TCP variants
 - Window growth cannot be too aggressive
- Improve RTT fairness
 - TCP Tahoe/Reno flows are not fair when RTTs vary widely
- · Simple implementation

ag. 21			

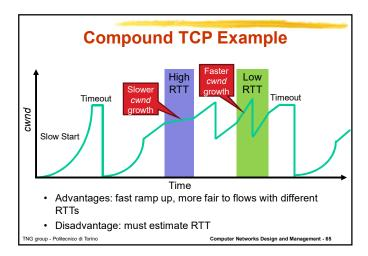
NG group - Politecnico di Torin

Compound TCP Implementation

- · Default TCP implementation in Windows
- · Key idea: split cwnd into two separate windows
 - Traditional, loss-based window
 - New, delay-based window
- wnd = min(cwnd + dwnd, rwnd)
 - cwnd is controlled by AIMD
 - dwnd is the delay window
- · Rules for adjusting dwnd:
 - If RTT is increasing, decrease dwnd (dwnd >= 0)
 - If RTT is decreasing, increase dwnd
 - Increase/decrease are proportional to the rate of change

NG group - Politecnico di Torin

Computer Networks Design and Management - 64



TCP CUBIC Implementation

- · Default TCP implementation in Linux
- · Make window size growth independent of RTT
 - Use elapsed real time since the last loss event
- · Replace AIMD with cubic function

•
$$cwnd = C * \left(T - \sqrt[3]{\frac{cwnd_{max} * \beta}{C}}\right)^3 + cwnd_{max}$$

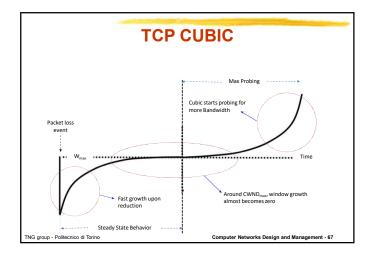
- − C → a constant scaling factor
- β \rightarrow a constant fraction for multiplicative decrease
- T → time since last packet drop
- $\mathsf{cwnd}_\mathsf{max} \boldsymbol{\to} \mathsf{cwnd}$ when last packet dropped

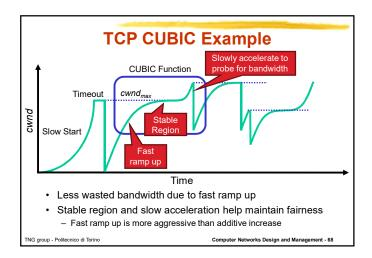
TNG group - Politecnico di Torino

Computer Networks Design and Management -

lag.

22						





Timeout setting and RTT estimation

- The timeout value is essential to obtain an efficient ARQ mechanism
- Timeout cannot be smaller than 200ms (delayed ACK and transmitter clock granularity)
- The timeout should be a function of connection RTT, which varies over time, depending on network load (and queueing delay)
- A round trip time estimate is needed to set a proper timeout value

ıg. 23			

TNG group - Politecnico di Tori

Timeout setting

- For each transmitted segment, compute the time difference M between segment transmission and corresponding ACK reception
 - Instantaneous RTT sample

M=t_ack-t_segment

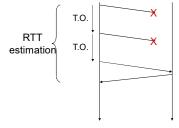
- RTT estimate by weighting through an exponential filter with coefficient α:
 - RTT= α *RTT+(1- α)*M (α =0.875)
- Timeout (RTO) set to:
 - RTO= β *RTT (β >1, typically 2)

TNG group - Politecnico di Torino

Computer Networks Design and Management - 7

Problems in RTT estimate

• Re-transmitted segment: RTT estimate?

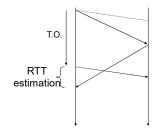


RTT estimate may increase without bound if associating the ACK to the first segment transmission!!

Computer Networks Design and Managemen

Problems in RTT estimate

• Re-transmitted segment: RTT estimate?



RTT estimation too small if associating the ACK to segment retransmission!

ico di Torino Computer Networks Design and Managemen

ag. 24

Exponential backoff on the timeout value

- on the timeout value
 RTT samples of re-transmitted segment may provide a wrong estimante
- · Karn algorithm:
 - RTT estimate is not modified unless an ACK for a non retransmitted segment is received
 - Not enough! Indeed, if then RTT increase, a new RTT estimate is never obtained since all segment are re-transmitted
 - Increase timeout value according to an exponential backoff algorithm for each lost segment, since the RTT estimate is not reliable
 - Sooner or later the timeout will assume a value larger than the current RTT; and a new RTT estimate is obtained

TNG group - Politecnico di Torino

Gruppo Reti - Politecnico di Torino Computer Networks Design and Management - 73

Problems in RTT estimate

- Delay variations may create fluctuations on RTT estimate
 - Use more complex formulas to estimate RTT
 - Take into account the average estimation error (RFC6298 – 2011, RFC2988 – 2000)
 - timeout=average+4*standard_deviation

TNG group - Politecnico di Torino

Gruppo Reti - Politecnico di Torino

Computer Networks Design and Management - 7

Jacobson/Karels Algorithm

- · New proposal for RTT estimation
 - Diff = SampleRTT EstimatedRTT
 - EstimatedRTT = EstimatedRTT + (δ Diff)
 - Deviation = Deviation + $\delta(|Diff|$ Deviation)
 - Where δ ranges from 0 to 1
- Standard deviation is considered when computing RTO
 - RTO = μ EstimatedRTT + ϕ Deviation where μ = 1 and ϕ = 4

TNG group - Politecnico di Torino

25			

Notes on RTT estimate

- Estimate is always constrained by timer granularity (10ms on recent systems, 200ms on older systems)
 - The RTT may be comparable with timer granularity (RTT=100-200ms for long distance connections)
- Accuracy in RTT estimation is fundamental to obtain an efficient congestion control (avoids useless re-transmissions or excessively long waits)

NG	aroun	_	Politecnico	di	Torino

Computer Networks Design and Management - 76

Timeout setting: problems

- · Initial value?
- Since an RTT estimation is missing, the initial timeout value is chosen according to a conservative approach
 - Initial timeout set to 1s (RFC6298)
- TCP connections are very sensible to the first segment loss since the timeout value is large

TNG group - Politecnico di Torino

Computer Networks Design and Management - 7

Silly Window Syndrome

- · Excessive overhead problem due to
 - Slow receivers or
 - Transmitter sending only small segments
- If the receiver buffer fills up, the receiver declares increasingly smaller rwnd
- The transmitter sends tinygrams if the applications generates few data (e.g., telnet application)

ag. 26			
· ·			

TNG group - Politecnico di Tori

TCP connections for telnet traffic

- · Telnet application
 - When pressing a key on the terminal keyboard
 - A TCP segment TCP of 1B is sent in a dedicated
 IP datagram: (20B+20B)header +1B data
- Even worse, if local echo disabled, 4 1B segments are sent: key + ACK + echo + ACK
- Exploiting piggybacking of the first ACK on the echo segment, one segment is saved
 - Delayed ACK helps

TNG group Politecnico di Torino

Computer Networks Design and Management - 79

Silly Window Syndrome avoidance

- · At the receiver side:
 - Declare the new available receiver window only if equal to
 - 1 MSS or
 - · Half of the receiver buffer
 - Delayed acknowledgment
- · At transmitter side:
 - Nagle algorithm

TNG group - Politecnico di Torino

Computer Networks Design and Management - 8

Nagle algorithm (RFC 896)

- When opening the connection, all data in the transmission buffer are sent
- · Then, wait for
 - at least 1 MSS data in the transmission buffer or
 - ACK reception
- A host never has more than one tinygram without an ACK

ag. 2	27			

'NG group - Politecnico di Torin

Nagle algorithm

- When running a telnet application, successive characters following the first one are collected in a single segment, sent after receiving the first ACK
- · Ftp, smtp, http connections are not penalized
- · The number of tinygrams is drastically reduced
- · Is congestion friendly
 - Being ACK clocked, when the network is lightly loaded ACKs are frequently and fastly received and segment transmission is speeded-up
 - When network becomes congested, ACKs are delayed and less segments are sent

NG	aroun	_	Politecnico	di	Torino